5003 / 5004 Monthly Report of Transition Progress (per Settlement V.C.1) For the Month of November 2013

Granite State Electric Company and EnergyNorth Natural Gas d/b/a Liberty (Energy) Utilities

#### MONTHLY REPORT OF TRANSITION PROGRESS

For the Month of November 2013

5003 / 5004 Monthly Report of Transition Progress Attachment A – Supporting Detail (per Settlement V.C.1.b. (i-iv)) For the Month of November 2013

#### ATTACHMENT A

#### MONTHLY TRANSITION COSTS AND SUPPORTING DETAIL

Please see the following attachments:

- A.1 Transition Services Cost Report *Please see native format Excel worksheets*
- A.2 Transition Services Cost Report Supporting Detail *Please see native format Excel* worksheets (the most recent invoice provided by National Grid is November 2013)
- A.3 GSE and ENNG Monthly Transition Progress

		(A) (G) through (P)	(B)	( C) (A) + (B)	(D)	( E) (C) - (D)	(F) ( E) / (D)
	Transition Service		Total	Cost		Varia over/(unde	
		Actual Billed To Date	Estimated Remaining	Actual & Estimated	Original Estimate	Amount	Percent
	Human Resources		Ŭ.				
HR-1	Payroll Services	51,910.97					
HR-2 HR-3	Employee Benefits	263,142.61 31,991.66					
HR-4	Pension Administration Labor Relations Support	14,925.31					
HR-5	Staffing Support	2.55					
1110.5	Estimate	-					
		361,973.10	-	361,973.10	59,000.00	302,973.10	514%
	Financial Services						
Fin-1	Financial Reporting	397.87					
Fin-2	Accounting Consulting	73,932.86					
Fin-3	Financial Training Service	-					
Fin-4	Accounts Payable Processes	-					
Fin-5 Fin-6	Accounts Payable Consulting	-					
Fin-6	Cash Management Tax Consulting Services	- 5,514.34					
Fin-7 Fin-8	Property Tax Services	13,591.19					
Fin-9	Claims Handling/Investigation	731.39					
1111.5	Estimate	-					
		94,167.65	19,524.35	113,692.00	163,000.00	(49,308.00)	-30%
	Operations					, .,,	
Elec Ops-1	Planned Major Maintenance & Capital Construction	115,818.75					
	Emergency Maintenance Engineering and Technical						
Elec Ops-2	Services	592.46					
Elec Ops-3	Field Crew Dispatching and Scheduling	4,535.63					
Elec Ops-4	Electric Engineering and Design	80,191.03					
Elec Ops-5	Resource and Workload Planning	34,223.65					
Elec Ops-6	Electric Feeder, Sub-Transmission and Substation Asset Planning	109,268.42					
Elec Ops-7	Substation Maintenance Programs/Substation Engineering	1,736,732.03					
Elec Ops-8	Vegetation Management	468.05					
Elec Ops-9	Customer Meter Support	25,197.46					
Elec Ops-10	Electric Meter Shop	5,848.52					
Elec Ops-11	Electric Lab (testing & calibration of tools, equipment and PPE)	3,283.89					
Elec Ops-12	Infrared (IR) Testing	-					
Elec Ops-13	Mapping & Records	16,498.79					
Elec Ops-14	Relay and Protection	48,327.66					
Elec Ops-15	Codes and Standards	1,715.22					
Elec Ops-16	Mutual Assistance	158,266.14					
Elec Ops-17	Business Continuity Support and Emergency Logistics	175,054.11					
Elec Ops-18	Electric Operations Miscellaneous	712,364.40					
	Estimate	3,228,386.21		2 004 052 62	3,952,000.00		
			676 566 12			(47 047 27)	10/
	Energy Solutions Delivery & Efficiency	5,228,380.21	676,566.42	3,904,952.63	5,552,666.66	(47,047.37)	-1%
ESD&E-1	Energy Solutions Delivery & Efficiency Energy Efficiency Programs		676,566.42	3,904,952.63	5,552,000.00	(47,047.37)	-1%
ESD&E-1 ESD&E-2	Energy Efficiency Programs Sales/Support for Commercial, Industrial and Municipal	48,009.19	676,566.42	3,904,952.63	5,552,555,65	(47,047.37)	-1%
ESD&E-1 ESD&E-2	Energy Efficiency Programs		676,566.42	3,904,952.63	5,555,000.00	(47,047.37)	-1%
	Energy Efficiency Programs Sales/Support for Commercial, Industrial and Municipal Customers	48,009.19	676,566.42 2,039.26	51,064.07		(47,047.37)	-1%
ESD&E-2	Energy Efficiency Programs Sales/Support for Commercial, Industrial and Municipal Customers Estimate Energy Control & Supply	48,009.19 1,015.62 - 49,024.81			-		
ESD&E-2	Energy Efficiency Programs Sales/Support for Commercial, Industrial and Municipal Customers Estimate Energy Control & Supply Electric Network Control	48,009.19 1,015.62 - - 49,024.81 - 192,998.02			-		
ESD&E-2 Energy Supply-1 Energy Supply-2	Energy Efficiency Programs Sales/Support for Commercial, Industrial and Municipal Customers Estimate Energy Control & Supply Electric Network Control Electric Load Forecasting	48,009.19 1,015.62 - - 49,024.81 - - 192,998.02 5,097.47			-		
ESD&E-2 Energy Supply-1 Energy Supply-2 Energy Supply-3	Energy Efficiency Programs Sales/Support for Commercial, Industrial and Municipal Customers Estimate Energy Control & Supply Electric Network Control Electric Load Forecasting Energy Procurement Services	48,009.19 1,015.62 - 49,024.81 192,998.02 5,097.47 11,451.86			-		
ESD&E-2 Energy Supply-1 Energy Supply-2 Energy Supply-3 Energy Supply-4	Energy Efficiency Programs Sales/Support for Commercial, Industrial and Municipal Customers Estimate Energy Control & Supply Electric Network Control Electric Load Forecasting Energy Procurement Services Energy Procurement Consulting	48,009.19 1,015.62 - 49,024.81 192,998.02 5,097.47 11,451.86 6,477.63			-		
ESD&E-2 Energy Supply-1 Energy Supply-2 Energy Supply-3	Energy Efficiency Programs Sales/Support for Commercial, Industrial and Municipal Customers Estimate Energy Control & Supply Electric Network Control Electric Load Forecasting Energy Procurement Services Energy Procurement Consulting Distributed Generation Services	48,009.19 1,015.62 - 49,024.81 192,998.02 5,097.47 11,451.86 6,477.63 742.09			-		
ESD&E-2 Energy Supply-1 Energy Supply-2 Energy Supply-3 Energy Supply-4	Energy Efficiency Programs Sales/Support for Commercial, Industrial and Municipal Customers Estimate Energy Control & Supply Electric Network Control Electric Load Forecasting Energy Procurement Services Energy Procurement Consulting	48,009.19 1,015.62 - 49,024.81 192,998.02 5,097.47 11,451.86 6,477.63 742.09 -	2,039.26	51,064.07	-	51,064.07	0%
ESD&E-2 Energy Supply-1 Energy Supply-2 Energy Supply-3 Energy Supply-4	Energy Efficiency Programs Sales/Support for Commercial, Industrial and Municipal Customers Estimate Energy Control & Supply Electric Network Control Electric Load Forecasting Energy Procurement Services Energy Procurement Consulting Distributed Generation Services Estimate	48,009.19 1,015.62 - 49,024.81 192,998.02 5,097.47 11,451.86 6,477.63 742.09					
ESD&E-2 Energy Supply-1 Energy Supply-2 Energy Supply-3 Energy Supply-4 Energy Supply-5	Energy Efficiency Programs Sales/Support for Commercial, Industrial and Municipal Customers Estimate Energy Control & Supply Electric Network Control Electric Load Forecasting Energy Procurement Services Energy Procurement Consulting Distributed Generation Services Estimate Project Management	48,009.19 1,015.62 - 49,024.81 192,998.02 5,097.47 11,451.86 6,477.63 742.09 - 216,767.07	2,039.26	51,064.07	-	51,064.07	0%
ESD&E-2 Energy Supply-1 Energy Supply-2 Energy Supply-3 Energy Supply-4	Energy Efficiency Programs Sales/Support for Commercial, Industrial and Municipal Customers Estimate Energy Control & Supply Electric Network Control Electric Load Forecasting Energy Procurement Services Energy Procurement Consulting Distributed Generation Services Estimate	48,009.19 1,015.62 - 49,024.81 192,998.02 5,097.47 11,451.86 6,477.63 742.09 -	2,039.26	51,064.07	-	51,064.07	0%
ESD&E-2 Energy Supply-1 Energy Supply-2 Energy Supply-3 Energy Supply-4 Energy Supply-5 Project Mgt-1	Energy Efficiency Programs Sales/Support for Commercial, Industrial and Municipal Customers Estimate Energy Control & Supply Electric Network Control Electric Load Forecasting Energy Procurement Services Energy Procurement Consulting Distributed Generation Services Estimate Project Management Project Management Services	48,009.19 1,015.62 - 49,024.81 192,998.02 5,097.47 11,451.86 6,477.63 742.09 - 216,767.07 9,339.14	2,039.26	51,064.07	-	51,064.07	0%
ESD&E-2 Energy Supply-1 Energy Supply-2 Energy Supply-3 Energy Supply-4 Energy Supply-5 Project Mgt-1	Energy Efficiency Programs Sales/Support for Commercial, Industrial and Municipal Customers Estimate Energy Control & Supply Electric Network Control Electric Load Forecasting Energy Procurement Services Energy Procurement Consulting Distributed Generation Services Estimate Project Management Project Management Services Cost Management Access	48,009.19 1,015.62 - 49,024.81 192,998.02 5,097.47 11,451.86 6,477.63 742.09 - 216,767.07 9,339.14	2,039.26	51,064.07	-	51,064.07	0%
ESD&E-2 Energy Supply-1 Energy Supply-2 Energy Supply-3 Energy Supply-4 Energy Supply-5 Project Mgt-1	Energy Efficiency Programs Sales/Support for Commercial, Industrial and Municipal Customers Estimate  Energy Control & Supply Electric Network Control Electric Load Forecasting Energy Procurement Services Energy Procurement Consulting Distributed Generation Services Estimate  Project Management Project Management Access Estimate Health, Safety & Environment (HS&E)	48,009.19 1,015.62 - 49,024.81 192,998.02 5,097.47 11,451.86 6,477.63 742.09 - 216,767.07 - 9,339.14 - -	2,039.26	235,008.77		51,064.07	0%
ESD&E-2 Energy Supply-1 Energy Supply-2 Energy Supply-3 Energy Supply-4 Energy Supply-5 Project Mgt-1 Project Mgt-1 Project Mgt-2 HS&E-1	Energy Efficiency Programs Sales/Support for Commercial, Industrial and Municipal Customers Estimate Energy Control & Supply Electric Network Control Electric Load Forecasting Energy Procurement Services Energy Procurement Services Estimate Project Management Project Management Access Estimate Estimate	48,009.19 1,015.62 - 49,024.81 192,998.02 5,097.47 11,451.86 6,477.63 742.09 - 216,767.07 9,339.14 - 9,339.14 2,402.56	2,039.26	235,008.77		51,064.07	0%
ESD&E-2 Energy Supply-1 Energy Supply-2 Energy Supply-3 Energy Supply-4 Energy Supply-5 Project Mgt-1 Project Mgt-2 HS&E-1 HS&E-1 HS&E-2	Energy Efficiency Programs Sales/Support for Commercial, Industrial and Municipal Customers Estimate Energy Control & Supply Electric Network Control Electric Load Forecasting Energy Procurement Services Energy Procurement Services Estimate Project Management Project Management Services Cost Management Access Estimate Hs&E Regulatory Monitoring, Reporting, Compliance, and Training Health and Safety Field Support	48,009.19 1,015.62 - 49,024.81 - 192,998.02 5,097.47 11,451.86 6,477.63 742.09 - 216,767.07 - 9,339.14 - 9,339.14 - 2,402.56 5.22	2,039.26	235,008.77		51,064.07	0%
ESD&E-2 Energy Supply-1 Energy Supply-2 Energy Supply-3 Energy Supply-3 Energy Supply-5 Project Mgt-1 Project Mgt-1 Project Mgt-2 HS&E-1 HS&E-2 HS&E-3	Energy Efficiency Programs Sales/Support for Commercial, Industrial and Municipal Customers Estimate  Energy Control & Supply Electric Network Control Electric Load Forecasting Energy Procurement Services Energy Procurement Consulting Distributed Generation Services Estimate  Project Management Project Management Services Cost Management Access Estimate Health, Safety & Environment (HS&E) HS&E Regulatory Monitoring, Reporting, Compliance, and Training Health and Safety Field Support Technical Training	48,009.19 1,015.62 - 49,024.81 192,998.02 5,097.47 11,451.86 6,477.63 742.09 - 216,767.07 9,339.14 - 9,339.14 2,402.56	2,039.26	235,008.77		51,064.07	0%
ESD&E-2 Energy Supply-1 Energy Supply-2 Energy Supply-3 Energy Supply-4 Energy Supply-5 Project Mgt-1 Project Mgt-1 Project Mgt-2 HS&E-1 HS&E-2 HS&E-2 HS&E-3 HS&E-4	Energy Efficiency Programs Sales/Support for Commercial, Industrial and Municipal Customers Estimate Energy Control & Supply Electric Load Forecasting Energy Procurement Services Energy Procurement Services Estimate Project Management Project Management Access Estimate Health, Safety & Environment (HS&E) HS&E Regulatory Monitoring, Reporting, Compliance, and Training Health and Safety Field Support Environmental Compliance	48,009.19 1,015.62 - 49,024.81 192,998.02 5,097.47 11,451.86 6,477.63 742.09 - 216,767.07 9,339.14 - 9,339.14 - 9,339.14 - 2,402.56 5.22 0.00 -	2,039.26	235,008.77		51,064.07	0%
ESD&E-2 Energy Supply-1 Energy Supply-2 Energy Supply-3 Energy Supply-3 Energy Supply-5 Project Mgt-1 Project Mgt-1 Project Mgt-2 HS&E-1 HS&E-2 HS&E-3 HS&E-3 HS&E-4 HS&E-5	Energy Efficiency Programs Sales/Support for Commercial, Industrial and Municipal Customers Estimate  Fnergy Control & Supply Electric Network Control Electric Network Control Electric Load Forecasting Energy Procurement Services Energy Procurement Consulting Distributed Generation Services Estimate  Project Management Project Management Services Cost Management Access Estimate Health, Safety & Environment (HS&E) HS&E Regulatory Monitoring, Reporting, Compliance, and Training Health and Safety Field Support Technical Training Environmental Compliance Environmental Field Support	48,009.19 1,015.62 - 49,024.81 192,998.02 5,097.47 11,451.86 6,477.63 742.09 - 216,767.07 9,339.14 - 9,339.14 - 9,339.14 - 2,402.56 5.22 0.00 - 841.87	2,039.26	235,008.77		51,064.07	0%
ESD&E-2 Energy Supply-1 Energy Supply-2 Energy Supply-3 Energy Supply-4 Energy Supply-5 Project Mgt-1 Project Mgt-2 HS&E-1 HS&E-2 HS&E-3 HS&E-5 HS&E-5 HS&E-6	Energy Efficiency Programs Sales/Support for Commercial, Industrial and Municipal Customers Estimate Energy Control & Supply Electric Network Control Electric Load Forecasting Energy Procurement Consulting Distributed Generation Services Estimate Project Management Project Management Services Cost Management Access Estimate Health, Safety & Environment (HS&E) HS&E Regulatory Monitoring, Reporting, Compliance, and Training Health and Safety Field Support Technical Training Environmental Field Support Spill Control/Response	48,009.19 1,015.62 - 49,024.81 192,998.02 5,097.47 11,451.86 6,477.63 742.09 - 216,767.07 - 9,339.14 - 9,339.14 - 2,402.56 5.22 0.00 - - 841.87 -	2,039.26	235,008.77		51,064.07	0%
ESD&E-2 Energy Supply-1 Energy Supply-2 Energy Supply-3 Energy Supply-4 Energy Supply-5 Project Mgt-1 Project Mgt-2 HS&E-1 HS&E-2 HS&E-2 HS&E-5 HS&E-5 HS&E-6 HS&E-6 HS&E-7	Energy Efficiency Programs Sales/Support for Commercial, Industrial and Municipal Customers Estimate Energy Control & Supply Electric Network Control Electric Load Forecasting Energy Procurement Services Energy Procurement Services Estimate Project Management Project Management Services Cost Management Access Estimate Health, Safety & Environment (HS&E) HS&E Regulatory Monitoring, Reporting, Compliance, and Training Health and Safety Field Support Technical Training Environmental Field Support Spill Control/Response Environmental Regulatory Support & Consultation	48,009.19 1,015.62 - 49,024.81 - 192,998.02 5,097.47 11,451.86 6,477.63 742.09 - 216,767.07 - 9,339.14 - 9,339.14 - 2,402.56 5.22 0.00 - 841.87 - - -	2,039.26	235,008.77		51,064.07	0%
ESD&E-2 Energy Supply-1 Energy Supply-2 Energy Supply-3 Energy Supply-4 Energy Supply-5 Project Mgt-1 Project Mgt-2 HS&E-1 HS&E-2 HS&E-3 HS&E-5 HS&E-5 HS&E-6	Energy Efficiency Programs Sales/Support for Commercial, Industrial and Municipal Customers Estimate Energy Control & Supply Electric Network Control Electric Load Forecasting Energy Procurement Consulting Distributed Generation Services Estimate Project Management Project Management Services Cost Management Access Estimate Health, Safety & Environment (HS&E) HS&E Regulatory Monitoring, Reporting, Compliance, and Training Health and Safety Field Support Technical Training Environmental Field Support Spill Control/Response	48,009.19 1,015.62 - 49,024.81 192,998.02 5,097.47 11,451.86 6,477.63 742.09 - 216,767.07 - 9,339.14 - 9,339.14 - 2,402.56 5.22 0.00 - - 841.87 -	2,039.26	235,008.77		51,064.07	0%

		(A)	(B)	( C)	(D)	( E)	(F)
		(G) through (P)		(A) + (B)		(C) - (D)	( E) / (D)
			Total	Cost		Variar	
	Transition Service					over/(under	) Original
		Actual Billed	Estimated	Actual &	Original		
		To Date	Remaining	Estimated	Estimate	Amount	Percent
c :	Security						
Security-1	Site Security Services	5.53					
Security-2	Security Consulting	-					
Security-3	NERC/NPCC- Reliability Compliance	-					
	Estimate						
		5.53	-	5.53	-	5.53	09
	Supply Chain and Inventory Management						
Supply-1	Supply Chain Management	62.93					
Supply-2	Materials Management System Support	-					
Supply-3	Supplier Contracts	9,927.84					
Supply-4	Access to Seller Warehouses	-					
Supply-5	Fleet Services	71,040.97					
	Estimate	-					
		81,031.74	-	81,031.74	15,000.00	66,031.74	440%
-	Customer Services Support						
Customer Svc-1	Call Center Operations	417,942.95					
Customer Svc-2	Meter Reading, Billing and Payment Processing	1,099,120.11					
Customer Svc-3	Collections Process Support	39,142.89					
Customer Svc-4	New Business Administration	202,543.88					
Customer Svc-5	<b>Revenue Protection/Diversion &amp; Investigation</b>	-					
Customer Svc-6	Customer Data Migration	604.74					
Customer Svc-7	Meter Data Services Support	80,242.40					
	Estimate	-					
		1,839,596.96	941,522.82	2,781,119.78	3,939,000.00	(1,157,880.22)	-29%
	Regulatory Support						
Reg-1	Regulatory Support - General	53,919.92					
Reg-2	Regulatory Reporting	22,031.73					
	Estimate	-					
		75,951.65	45,327.71	121,279.36	45,000.00	76,279.36	1709
	Records Management			,			
Records-1	Identification of Books and Records	-					
Records-2	Separation and Transfer of Books and Records	-					
	Estimate	-					
			-	-	-	-	09
	IT Transition Services						•,
IT-1	Business Application Services	409,157.39					
IT-2	Collaboration Services (E-Mail)	0.03					
IT-3	Data Centers	88,652.75					
IT-4	Client Services	92,837.12					
IT-5	Contracts and Licenses	224,492.97					
IT-6	Infrastructure Services	288,557.76					
IT-7	Networking Support	102,663.29					
IT-8	IS Energy Management Systems (EMS)	80,010.87					
IT-9	Security Services	345.32					
11.5	Estimate						
		\$ 1,286,717.50	770,076.41	\$ 2,056,793.91	\$ 1,409,000.00	\$ 647,793.91	465
				\$ 9,719,509.69		\$ (42,490.31)	407

	Capital Charges Included in above actual bills						
Elec Ops-7	Substation Maintenance Programs/Substation Engineering	1,082,155.70	171,004.31				
		1,082,155.70	171,004.31	\$ 1,253,160.01	\$-	\$ 1,253,160.01	-

		(T)	(U)	(V)	(W)	(X)	(AE)
	Transition Service			Cost			
		(actual) Aug-13	(actual) Sep-13	(actual) Oct-13	(actual) Nov-13	(estimated) Dec-13	Total Actual & Est.
	Human Resources						
HR-1	Payroll Services		-	-	-	-	51,910.97
HR-2	Employee Benefits		-	-	-	-	263,142.61
HR-3	Pension Administration		-	-	-	-	31,991.66
HR-4	Labor Relations Support		-	-	-	-	14,925.31
HR-5	Staffing Support		-	-	-	-	2.55
	Estimate		-		-	-	-
	Financial Comisso	-	-	-	-	-	361,973.10
	Financial Services						207.07
Fin-1	Financial Reporting	2 6 6 7 4 9	-	-	-	-	397.87
Fin-2	Accounting Consulting	2,667.48	2,928.45	1,565.99	827.71	2,789.19	93,457.21
Fin-3 Fin-4	Financial Training Service Accounts Payable Processes		-	-	-	-	
Fin-5	Accounts Payable Processes			-	-	-	
Fin-6	Cash Management			-	-	-	
Fin-7	Tax Consulting Services	1,526.82	3,211.31	-	-	-	5,514.34
Fin-8	Property Tax Services	1,520.82	5,211.51	-	-	-	13,591.19
Fin-9	Claims Handling/Investigation	49.20	-	-	-	-	731.39
	Estimate	-	-	-	-	-	-
		4,243.50	6,139.76	1,565.99	827.71	2,789.19	113,692.00
	Operations	.,_ 10100					
Elec Ops-1	Planned Major Maintenance & Capital Construction		-	-	-	-	115,818.75
· · ·	Emergency Maintenance Engineering and Technical						
Elec Ops-2	Services		-	-	-	-	592.46
Elec Ops-3	Field Crew Dispatching and Scheduling	2,384.82	945.42	-	-	-	4,535.63
Elec Ops-4	Electric Engineering and Design		-	23,753.06	(16,837.89)	9,625.88	147,572.17
Elec Ops-5	Resource and Workload Planning	383.46	849.02	8.44	744.30	1,368.06	43,800.07
	Electric Feeder, Sub-Transmission and Substation Asset						
Elec Ops-6	Planning	11.78	3,615.11	15,982.18	(11,771.24)	-	109,268.42
Elec Ops-7	Substation Maintenance Programs/Substation Engineering	9,852.81	7,788.24	50,074.43	122,197.48	61,094.90	2,164,396.31
Elec Ops-8	Vegetation Management		-	-	-	-	468.05
Elec Ops-9	Customer Meter Support		-	-	-	-	25,197.46
Elec Ops-10	Electric Meter Shop	16.35	25.88	741.10	1,095.73	62.68	6,287.30
	Electric Lab (testing & calibration of tools, equipment and						
Elec Ops-11	PPE)		-	-	-	-	3,283.89
Elec Ops-12	Infrared (IR) Testing		-	-	-	-	-
Elec Ops-13	Mapping & Records	289.46	82.80	288.30	-	727.15	20,861.69
Elec Ops-14	Relay and Protection	4,785.26	2,038.63	3,153.40	3,612.72	-	48,327.66
Elec Ops-15	Codes and Standards		-	-	-	-	1,715.22
Elec Ops-16	Mutual Assistance	(1,523.55)	-	5,503.71	299.86	14,035.07	242,476.56
Elec Ops-17	Business Continuity Support and Emergency Logistics			-	-	-	175,054.11
Elec Ops-18	Electric Operations Miscellaneous	19,274.31	26,997.99	28,977.04	33,963.60	82,932.48	795,296.88
	Estimate	-	-	-	-	-	-
		35,474.70	42,343.09	128,481.66	133,304.56	169,846.22	3,904,952.63
	Energy Solutions Delivery & Efficiency			(= = = = = = = = = = = = = = = = = = =			
ESD&E-1	Energy Efficiency Programs	2,511.63	8,792.62	(7,285.69)	691.64	339.88	50,048.45
500.05.0	Sales/Support for Commercial, Industrial and Municipal						
ESD&E-2	Customers		-	-	-	-	1,015.62
	Estimate		-	-		-	-
	Energy Control & Supply	2,511.63	8,792.62	(7,285.69)	691.64	339.88	51,064.07
Energy Supply-1	Energy Control & Supply Electric Network Control	16,383.03	14 130 10	18,995.84	16,198.33	3,040.28	211,239.72
Energy Supply-1 Energy Supply-2		(10,882.71)	14,129.19	18,995.84 143.68	16,198.33 317.03	3,040.28	5,097.47
Energy Supply-2 Energy Supply-3	Electric Load Forecasting Energy Procurement Services	(10,062.71)	-	- 143.68	- 317.03	-	5,097.47
Energy Supply-3	Energy Procurement Consulting			-	-	-	6,477.63
Energy Supply-4 Energy Supply-5	Distributed Generation Services		-	-	-	-	742.09
Energy Suppry-S	Estimate	-	-	-	-	-	
	Locifiate	5,500.32	14,129.19	19,139.52	- 16,515.36	3,040.28	235,008.77
	Project Management	5,500.52	14,123.13	13,133.32	10,515.50	3,040.20	233,008.77
Project Mgt-1	Project Management Project Management Services		-	-	-	-	9,339.14
Project Mgt-2	Cost Management Access		-	-	-		5,555.14
-,	Estimate	-		-	-	-	
		-	-	-	-	-	9,339.14
	Health, Safety & Environment (HS&E)						
	HS&E Regulatory Monitoring, Reporting, Compliance, and						
HS&E-1	Training		-	-	-	-	2,402.56
HS&E-2	Health and Safety Field Support		-	-	-	-	5.22
HS&E-3	Technical Training		-	-	-	-	0.00
HS&E-4	Environmental Compliance		-	-	-	-	-
HS&E-5	Environmental Field Support		-	-	-	-	841.87
HS&E-6	Spill Control/Response		-	-	-	-	
HS&E-7	Environmental Regulatory Support & Consultation		-	-	-	-	-
HS&E-8	Licenses, Permits and Orders		-	-	-	-	-
1	Estimate		-	-	-	-	

		(т)	(U)	(V)	(W)	(X)	(AE)
				Cost			
	Transition Service			0050			
		(actual)	(actual)	(actual)	(actual)	(estimated)	Total
		Aug-13	Sep-13	Oct-13	Nov-13	Dec-13	Actual & Est.
	Security						
Security-1	Site Security Services		-	-	-	-	5.53
Security-2	Security Consulting		-	-	-	-	-
Security-3	NERC/NPCC- Reliability Compliance		-	-	-	-	-
	Estimate	-	-	-	-	-	-
		-	-	-	-	-	5.53
	Supply Chain and Inventory Management						
Supply-1	Supply Chain Management		-	-	-	-	62.93
Supply-2	Materials Management System Support		-	-	-	-	-
Supply-3	Supplier Contracts		-	-	-	-	9,927.84
Supply-4	Access to Seller Warehouses		-	-	-	-	-
Supply-5	Fleet Services		-	-	-	-	71,040.97
,	Estimate	-	-	-	-	-	-
		-	-	-	-	-	81,031.74
	Customer Services Support						- ,
Customer Svc-1	Call Center Operations	35,390.19	22,497.40	39,925.14	51,161.88	18,305.66	546,082.54
Customer Svc-2	Meter Reading, Billing and Payment Processing	227,375.59	36,774.94	53,191.78	109,052.89	90,244.93	1,730,834.64
Customer Svc-3	Collections Process Support	3.31	0.53	677.42	(34.63)	5,817.90	79,868.21
Customer Svc-4	New Business Administration	10,664.21	(4,880.17)	16,845.92	2,786.46	11,079.06	280,097.30
Customer Svc-5	Revenue Protection/Diversion & Investigation	10,00 1121	(1,000117)	-			-
Customer Svc-6	Customer Data Migration				-		604.74
Customer Svc-7	Meter Data Services Support	4,797.82	10,670.27	(1,599.54)		9,055.71	143,632.35
customer sve /	Estimate	-,757.62	10,070.27	(1,555.54)	0,020:02	5,055.71	145,052.55
	Estimate	278,231.12	65,062.97	109,040.72	169,593.42	134,503.26	2,781,119.78
	Regulatory Support	270,251.12	05,002.57	105,040.72	105,555.42	134,505.20	2,701,115.70
Reg-1	Regulatory Support - General	2,316.66	146.13	675.11	233.73	6,390.30	98,652.04
Reg-2	Regulatory Reporting	(658.00)	1,181.11	2,114.36	-	85.08	22,627.32
Neg-2	Estimate	(038.00)	1,101.11	2,114.30	-		22,027.32
	Estimate	1,658.66	1,327.24	2,789.47	233.73	6,475.39	121,279.36
	Records Management	1,038.00	1,527.24	2,769.47	233./3	0,475.39	121,279.30
Records-1	Identification of Books and Records						
Records-2	Separation and Transfer of Books and Records		-	-	-		-
Records-2	Estimate		-	-	-	-	1
	Estimate	-	-	-			-
	IT Translation Complete	-	-	-	-	-	-
17.4	IT Transition Services	7 500 50	46.440.00	44 204 70	C 404 C0	17.017.00	534 007 43
IT-1	Business Application Services	7,589.58	16,119.98	11,304.70	6,191.60	17,847.11	534,087.12
IT-2	Collaboration Services (E-Mail)		-	-	-	-	0.03
IT-3	Data Centers		2,628.91	3,685.26	6,777.15	-	88,652.75
IT-4	Client Services	(0.000 00)	7,895.18	5,097.11	33,151.65	-	92,837.12
IT-5	Contracts and Licenses	(3,095.37)	28,275.87	6,364.88	54,947.26	-	224,492.97
IT-6	Infrastructure Services	38,737.56	(7,739.29)	7,188.53	(1,492.98)		931,065.11
IT-7	Networking Support		(520.56)	1,721.71	1,605.00	-	102,663.29
IT-8	IS Energy Management Systems (EMS)		8,705.04	11,196.73	5,941.35	377.05	82,650.19
IT-9	Security Services		-	-	-	-	345.32
	Estimate	-	-	-	-	-	-
		\$ 43,231.77	\$ 55,365.13				\$ 2,056,793.91
		\$ 370,851.70	\$ 193,160.00	\$ 300,290.59	\$ 428,287.45	\$ 427,005.14	\$ 9,719,509.69

Elec Ops-7	Substation Maintenance Programs/Substation Engineering			48.806.83	122,197.48		1,253,160.01
							-
		-	-	48,806.83	122,197.48	-	1,253,160.01

		(A) (G) through (P)	(B)	( C) (A) + (B)	(D)	( E) (C) - (D)	(F) ( E) / (D)	
	Transition Service	(-)	Total	. / . /		Variance over/(under) Original		
		Actual Billed To Date	Estimated Remaining	Actual & Estimated	Original Estimate	Amount	Percent	
	Human Resources	TO Date	Remaining	Estimated	Estimate	Amount	refeent	
HR-1	Payroll Services	14,691.64						
HR-2	Employee Benefits	95,625.38						
HR-3	Pension Administration	34,303.83						
HR-4	Labor Relations Support	3,629.16						
HR-5	Staffing Support	0.46						
	Estimate	148,250.47		148,250.47	68,000.00	80,250.47	118%	
	Financial Services	148,230.47		148,230.47	08,000.00	80,230.47	110/0	
Fin-1	Financial Reporting	37,981.63						
Fin-2	Accounting Consulting	53,616.44						
Fin-3	Financial Training Service	-						
Fin-4	Accounts Payable Processes	-						
Fin-5	Accounts Payable Consulting	-						
Fin-6	Cash Management	-						
Fin-7	Tax Consulting Services	140.61						
Fin-8	Property Tax Services	9,508.54						
Fin-9	Claims Handling/Investigation	10.55						
	Estimate	-				(		
	Oncertions	101,257.76	19,524.35	120,782.12	294,000.00	(173,217.88)	-59%	
	Operations							
Gas Ops-1	Network Strategy Support and Planned Major Maintenance	36,646.72						
Gas Ops-1 Gas Ops-2	Operations Regulatory Support	5,516.88						
503 Op3-2	Operations Regulatory Support	3,310.00						
Gas Ops-3	Emergency Maintenance Engineering & Technical Services	49,670.61						
Gas Ops-4	Gas Field Crew Dispatching and Scheduling	8.65						
Gas Ops-5	Mandated Programs, including Leak Survey Support	13,871.73						
Gas Ops-6	Maps & Records	183,099.10						
Gas Ops-7	LNG Compliance and Training	-						
Gas Ops-8	Gas Engineering and Design	70,944.37						
Gas Ops-9	Quality Assurance/Analysis & Process Improvement	14,272.61						
Gas Ops-10	Gas Support Services/Workload Planning	19,685.14						
Gas Ops-11	Gas Meter Operations/Meter Shop	127,916.68						
Gas Ops-12	Customer Meter Support	15,081.42						
Gas Ops-13	Gas Reliability Planning	10,417.98						
Gas Ops-14	System Integrity, Asset Replacement, & Corrosion Control	336,321.23						
Gas Ops-15	Codes and Standards Ops Misc	11,662.95						
Gas Ops-16 Gas Ops-17	Mutual Assistance - Gas Emergencies	10,308.61						
Gas Ops-17	Estimate							
	Estimate	905,424.67	21,628.21	927,052.88	5,376,000.00	(4,448,947.12)	-83%	
	Energy Solutions Delivery & Efficiency	500,121107	21,020.21	527,052.00	5,57 6,666.66	(1) 110,5 17122)	03/	
ESD&E-1	Energy Efficiency Programs	41,410.52						
	Sales/Support for Commercial, Industrial and Municipal							
ESD&E-2	Customers	70,952.05						
	Estimate	-						
		112,362.56	150.89	112,513.45	77,000.00	35,513.45	46%	
	Gas Control & Procurement							
Gas Supply-1	Gas Control	290,120.55						
Gas Supply-2	Gas Procurement Services - General	390,985.82						
Gas Supply-3	Energy Transactions	(264,220.78)						
Gas Supply-4	Gas Load Forecasting	43,194.66						
Gas Supply-5	Gas Procurement Consulting	-						
Gas Supply-6	Gas Procurement Miscellaneous	-						
	Estimate	-	540.00	400 507 00	0.00	400 507 00	4605070000	
	Project Management	460,080.25	516.98	460,597.23	0.00	460,597.23	46059722804%	
Project Mgt-1		5,488.17						
Project Mgt-1 Project Mgt-2	Project Management Services Cost Management Access	2,979.29						
i i oject wigt=2	Estimate	2,979.29						
		8,467.46	-	8,467.46	0.00	8,467.45	846745499%	
	Health, Safety & Environment (HS&E)	0,107110		5,107115	0.00	5,107.75	2.07.10.000	
	HS&E Regulatory Monitoring, Reporting, Compliance, and							
HS&E-1	Training	2,153.73						
HS&E-2	Health and Safety Field Support	495.18						
HS&E-3	Technical Training	-			I			
HS&E-4	Environmental Compliance	22.50						
HS&E-5	Site Investigation and Remediation	21,575.28						
HS&E-6	Environmental Field Support	152.50						
HS&E-7	Spill Control/Response	-		· · · · · · · · · · · · · · · · · · ·				
HS&E-8	Environmental Regulatory Support & Consultation	-						
HS&E-9	Licenses, Permits and Orders	-						
	Estimate	-						
		24,399.19		24,399.19	215,000.00	(190,600.81)	-89%	

		(A) (G) through (P)	(B)	( C) (A) + (B)	(D)	( E) (C) - (D)	(F) (E)/(D)
		(G) through (P)	Tota	(A) + (B) al Cost		(C) - (D) Varia	. ,, , ,
	Transition Service		1012	ii Cost		over/(unde	
	Transition Service	Actual Billed	Estimated	Actual &	Original	over/(unde	
		To Date	Remaining	Estimated	Estimate	Amount	Percent
	Security	TO Date	Remaining	Estimated	Estimate	Amount	rereent
Security-1	Site Security Services	30,120.4	12				
Security-2	Security Consulting	353.					
Jecunty-2	Estimate						
	Listinate	30,474.2		30,474.26		30,474.26	0%
	Supply Chain and Inventory Management	50,474.	-	30,474.20		30,474.20	07
Supply-1	Supply Chain and Inventory Management	76.4	42				
Supply-1 Supply-2	Materials Management System Support	319.7					
			/8				
Supply-3	Supplier Contracts		14				
Supply-4	Access to Seller Warehouses	173,298.					
Supply-5	Fleet Services	18,537.	05				
	Estimate	-		102 221 07	75 000 00	117 221 07	1500
		192,231.	- //	192,231.97	75,000.00	117,231.97	156%
	Customer Services Support						
Customer Svc-1	Call Center Operations	986,876.					
Customer Svc-2	Meter Reading, Billing and Payment Processing	845,211.					
Customer Svc-3	Collections Process Support	5,657.8					
Customer Svc-4	New Business Administration	16,378.0	52				
Customer Svc-5	Revenue Protection/Diversion & Investigation	-					
Customer Svc-6	Customer Data Migration	-					
	Estimate	-					
		1,854,124.	- 11	1,854,124.11	6,570,000.00	(4,715,875.89)	-72%
	Regulatory Support						
Reg-1	Regulatory Support - General	94,530.					
Reg-2	Regulatory Reporting	74,478.	65				
	Estimate	-					
		169,009.	51 58,956.33	227,965.85	156,000.00	71,965.85	46%
	Records Management						
Records-1	Identification of Books and Records	-					
Records-2	Separation and Transfer of Books and Records	-					
	Estimate	-					
		-	-	-	48,000.00	(48,000.00)	-100%
	IT Transition Services						
IT-1	Business Application Services	961,354.4	42				
IT-2	Collaboration Services (E-Mail)	0.0	08				
IT-3	Data Centers	50,713.2	29				
IT-4	Client Services	43,521.	79				
IT-5	Contracts and Licenses	353,436.9					
IT-6	Infrastructure Services	242,106.					
IT-7	Networking Support	89,549.					
IT-8	IS Energy Management Systems (EMS)	47,841.9					
IT-9	Security Services	9,005.					
	Estimate	-					
		\$ 1,797,530.8	86 18,350.02	\$ 1,815,880.88	\$ 2,817,000.00	\$ (1,001,119.12)	-36%
		\$ 5,803,613.0			\$ 15,696,000.00	\$ (9,773,260.14)	-629

	Capital Charges Included in above actual bills						
IT-1	Business Application Services	231,783.00			-		
		231,783.00	-	\$ 231,783.00	-	\$ 231,783.00	

		(T)	(U)	(V)	(W)	(X)	(AE)
	Transition Service			Cost			
		(actual) Aug-13	(actual) Sep-13	(actual) Oct-13	(actual) Nov-13	(estimated) Dec-13	Total Actual & Est.
	Human Resources	Aug 15	3CP 13	000 15	100 15	Dec 15	Actual & Est.
HR-1	Payroll Services		-	-	-	-	14,691.64
HR-2	Employee Benefits		-	-	-	-	95,625.38
HR-3	Pension Administration		-	-	-	-	34,303.83
HR-4	Labor Relations Support		-	-	-	-	3,629.16
HR-5	Staffing Support		-	-	-	-	0.46
	Estimate	-	-	-	-	-	-
	Financial Services	-	-	-	-	-	148,250.47
Fin-1	Financial Services		978.67		-	-	37,981.63
Fin-2	Accounting Consulting	2,535.28	1,496.24	1,432.57	827.71	2,789.19	73,140.80
Fin-3	Financial Training Service	2,355.20	-	-	-	-	
Fin-4	Accounts Payable Processes		-	-	-	-	-
Fin-5	Accounts Payable Consulting		-	-	-	-	-
Fin-6	Cash Management		-	-	-	-	-
Fin-7	Tax Consulting Services		-	-	-	-	140.61
Fin-8	Property Tax Services		-	-	-	-	9,508.54
Fin-9	Claims Handling/Investigation		-	-	-	-	10.55
	Estimate	-	-	-	-	-	-
		2,535.28	2,474.91	1,432.57	827.71	2,789.19	120,782.12
	Operations						
6 0 f	National Chapters Compared a 101 1144 1444						20 010
Gas Ops-1	Network Strategy Support and Planned Major Maintenance		-	-	-	-	36,646.72
Gas Ops-2	Operations Regulatory Support		-	-	-	-	5,516.88
Gas Ops-3	Emergency Maintenance Engineering & Technical Services						49,670.61
Gas Ops-4	Gas Field Crew Dispatching and Scheduling		-			-	43,070.01
Gas Ops-5	Mandated Programs, including Leak Survey Support		-	-			13,871.73
Gas Ops-6	Maps & Records	19,114.57	3,750.07	17,846.38	9,608.37	3,526.28	204,256.76
Gas Ops-7	LNG Compliance and Training		-	-	-	-	-
Gas Ops-8	Gas Engineering and Design		-	-	-	117.64	71,414.92
Gas Ops-9	Quality Assurance/Analysis & Process Improvement		-	-	-	-	14,272.61
Gas Ops-10	Gas Support Services/Workload Planning	462.07	(65.74)	261.11	55.46	-	19,685.14
Gas Ops-11	Gas Meter Operations/Meter Shop	5,279.98	841.34	474.85	298.36	-	127,916.68
Gas Ops-12	Customer Meter Support		-	-	-	-	15,081.42
Gas Ops-13	Gas Reliability Planning		-	-	-	-	10,417.98
Gas Ops-14	System Integrity, Asset Replacement, & Corrosion Control		2,003.76	2,666.24	695.68	-	336,321.23
Gas Ops-15	Codes and Standards	0.021.40	-	-	-	-	11,662.95
Gas Ops-16	Ops Misc	9,021.40	43.71	(1,144.00)	(1,996.39)	-	10,308.61
Gas Ops-17	Mutual Assistance - Gas Emergencies Estimate		-			-	-
	Listinate	33,878.02	6,573.14	20,104.58	8,661.48	3,643.91	927,052.88
	Energy Solutions Delivery & Efficiency	55,57 5152	0,07,0121	20,20 1.50	0,002110	5,015151	527,052.00
ESD&E-1	Energy Efficiency Programs	1,073.67	15,524.10	(15,385.33)	-	25.15	41,561.41
	Sales/Support for Commercial, Industrial and Municipal	,	,				,
ESD&E-2	Customers		-	-	-	-	70,952.05
	Estimate	-	-	-	-	-	-
		1,073.67	15,524.10	(15,385.33)	-	25.15	112,513.45
	Gas Control & Procurement						
Gas Supply-1	Gas Control	18,680.42	16,946.64	18,007.96	17,227.98	-	290,120.55
Gas Supply-2	Gas Procurement Services - General		-	-	-	-	390,985.82
Gas Supply-3	Energy Transactions		-	(142.32)	(7.68)	-	(264,220.78)
Gas Supply-4					-		
Gas Supply-5	Gas Load Forecasting	3,187.17	1,163.89	8,422.00	2,456.41	516.98	43,711.64
Cas Currely C	Gas Procurement Consulting	3,187.17	-	8,422.00	-	-	-
Gas Supply-6	Gas Procurement Consulting Gas Procurement Miscellaneous	3,187.17	-	8,422.00	-	-	43,711.64
Gas Supply-6	Gas Procurement Consulting	-	-	8,422.00 - - -	-		-
Gas Supply-6	Gas Procurement Consulting Gas Procurement Miscellaneous Estimate	3,187.17	-	8,422.00	-	-	-
	Gas Procurement Consulting Gas Procurement Miscellaneous Estimate Project Management	-	-	8,422.00 - - -	-		- - - 460,597.23
Project Mgt-1	Gas Procurement Consulting Gas Procurement Miscellaneous Estimate Project Management Project Management Services	-	18,110.53	8,422.00 - - - 26,287.64	- - 19,676.71		- - - 460,597.23 5,488.17
	Gas Procurement Consulting Gas Procurement Miscellaneous Estimate Project Management	-	18,110.53	8,422.00 - - - 26,287.64 -		- - - 516.98	- - - 460,597.23
Project Mgt-1	Gas Procurement Consulting Gas Procurement Miscellaneous Estimate Project Management Project Management Services Cost Management Access	-		8,422.00 - - - 26,287.64 -		- - - 516.98	- - - 460,597.23 5,488.17
Project Mgt-1	Gas Procurement Consulting Gas Procurement Miscellaneous Estimate Project Management Project Management Services Cost Management Access	21,867.59	- - - - - - - -	8,422.00 - - - 26,287.64 - - - -	- - - 19,676.71 - - -	- - - 516.98 - - -	- - 460,597.23 5,488.17 2,979.29 -
Project Mgt-1	Gas Procurement Consulting Gas Procurement Miscellaneous Estimate Project Management Project Management Services Cost Management Access Estimate	21,867.59	- - - - - - - -	8,422.00 - - - 26,287.64 - - - -	- - - 19,676.71 - - -	- - - 516.98 - - -	- - 460,597.23 5,488.17 2,979.29 -
Project Mgt-1 Project Mgt-2 HS&E-1	Gas Procurement Consulting Gas Procurement Miscellaneous Estimate Project Management Project Management Services Cost Management Access Estimate Health, Safety & Environment (HS&E) HS&E Regulatory Monitoring, Reporting, Compliance, and Training	21,867.59	- - - - - - - -	8,422.00 - - - 26,287.64 - - - -	- - - 19,676.71 - - -	- - - 516.98 - - -	- - 460,597.23 5,488.17 2,979.29 -
Project Mgt-1 Project Mgt-2 HS&E-1 HS&E-2	Gas Procurement Consulting Gas Procurement Miscellaneous Estimate Project Management Project Management Services Cost Management Access Estimate Health, Safety & Environment (HS&E) HS&E Regulatory Monitoring, Reporting, Compliance, and Training Health and Safety Field Support	21,867.59	- - - - - - - - - -	8,422.00 - - - 26,287.64 - - - -	- - - 19,676.71 - - -	- - - 516.98 - - -	460,597.23 5,488.17 2,979.29 8,467.46
Project Mgt-1 Project Mgt-2 HS&E-1 HS&E-2 HS&E-3	Gas Procurement Consulting Gas Procurement Miscellaneous Estimate Project Management Project Management Services Cost Management Access Estimate Health, Safety & Environment (HS&E) HS&E Regulatory Monitoring, Reporting, Compliance, and Training Health and Safety Field Support Technical Training	21,867.59		8,422.00 - - - 26,287.64 - - - - - - - - -	- - 19,676.71 - - - -	- - 516.98 - - - - -	460,597.23 5,488.17 2,979.29 8,467.46 2,153.73 495.18
Project Mgt-1 Project Mgt-2 HS&E-1 HS&E-2 HS&E-3 HS&E-4	Gas Procurement Consulting Gas Procurement Miscellaneous Estimate Project Management Project Management Services Cost Management Access Estimate Health, Safety & Environment (HS&E) HS&E Regulatory Monitoring, Reporting, Compliance, and Training Health and Safety Field Support Technical Training Environmental Compliance	- 21,867.59	- - - - - - - - - - - - - - - - - - -	8,422.00 - - 26,287.64 - - - - - - - - - - - - - - - - - - -	- - - - - - - - - - - - - - - - - - -	- - - 516.98 - - - - - - - - - - - - - -	460,597.23 5,488.17 2,979.29 8,467.46 2,153.73 495.18 - 22.50
Project Mgt-1 Project Mgt-2 HS&E-1 HS&E-2 HS&E-2 HS&E-3 HS&E-4 HS&E-5	Gas Procurement Consulting         Gas Procurement Miscellaneous         Estimate         Project Management         Project Management Services         Cost Management Access         Estimate         Health, Safety & Environment (HS&E)         HS&E Regulatory Monitoring, Reporting, Compliance, and Training         Health and Safety Field Support         Technical Training         Environmental Compliance         Site Investigation and Remediation	21,867.59	- - - - - - - - - - - - - - - - - - -	8,422.00 - - 26,287.64 - - - - - - - - - - - - - - - -	- - - - - - - - - - - - - - - - - - -	- - 516.98 - - - - - -	460,597.23 5,488.17 2,979.29 8,467.46 2,153.73 495.18 - 22.50 21,575.28
Project Mgt-1 Project Mgt-2 HS&E-1 HS&E-2 HS&E-3 HS&E-4 HS&E-5 HS&E-5 HS&E-6	Gas Procurement Consulting Gas Procurement Miscellaneous Estimate Project Management Project Management Services Cost Management Access Estimate Health, Safety & Environment (HS&E) HS&E Regulatory Monitoring, Reporting, Compliance, and Training Health and Safety Field Support Technical Training Environmental Compliance Site Investigation and Remediation Environmental Field Support	- 21,867.59	- - - - - - - - - - - - - - - - - - -	8,422.00 - - - 26,287.64 - - - - - - - - - - - - - - - - - - -	- - 19,676.71 - - - - - - - - - - - - - - - - - - -	- - - 516.98 - - - - - - - - - - - - - -	
Project Mgt-1 Project Mgt-2 HS&E-1 HS&E-2 HS&E-3 HS&E-4 HS&E-5 HS&E-6 HS&E-6 HS&E-7	Gas Procurement Consulting Gas Procurement Miscellaneous Estimate Project Management Project Management Services Cost Management Access Estimate Health, Safety & Environment (HS&E) HS&E Regulatory Monitoring, Reporting, Compliance, and Training Health and Safety Field Support Technical Training Environmental Compliance Site Investigation and Remediation Environmental Field Support Spill Control/Response	- 21,867.59	- - - - - - - - - - - - - - - - - - -	8,422.00 - - - 26,287.64 - - - - - - - - - - - - - - - - - - -	- - - - - - - - - - - - - - - - - - -	- - 516.98 - - - - - - - - - - - - - - - - - - -	
Project Mgt-1 Project Mgt-2 HS&E-1 HS&E-2 HS&E-3 HS&E-3 HS&E-4 HS&E-5 HS&E-6 HS&E-6 HS&E-7 HS&E-7 HS&E-8	Gas Procurement Consulting         Gas Procurement Miscellaneous         Estimate         Project Management         Project Management Services         Cost Management Access         Estimate         Health, Safety & Environment (HS&E)         HS&E Regulatory Monitoring, Reporting, Compliance, and Training         Health and Safety Field Support         Technical Training         Environmental Compliance         Site Investigation and Remediation         Environmental Field Support         Spill Control/Response         Environmental Regulatory Support & Consultation	- 21,867.59	- - - - - - - - - - - - - - - - - - -	8,422.00 - - - 26,287.64 - - - - - - - - - - - - - - - - - - -		- - - - - - - - - - - - - - - - - - -	460,597.23 5,488.17 2,979.29 - 8,467.46 2,153.73 495.18 - 22.50 21,575.28 152.50
Project Mgt-1 Project Mgt-2 HS&E-1 HS&E-2 HS&E-2 HS&E-3 HS&E-4 HS&E-5 HS&E-6 HS&E-6 HS&E-7	Gas Procurement Consulting         Gas Procurement Miscellaneous         Estimate         Project Management         Project Management Services         Cost Management Access         Estimate         Health, Safety & Environment (HS&E)         HS&E Regulatory Monitoring, Reporting, Compliance, and Training         Health and Safety Field Support         Technical Training         Environmental Compliance         Site Investigation and Remediation         Environmental Field Support         Spill Control/Response         Environmental Regulatory Support & Consultation         Licenses, Permits and Orders	21,867.59 21,867.59	- - - - - - - - - - - - - - - - - - -	8,422.00 - - - 26,287.64 - - - - - - - - - - - - - - - - - - -	- - - - - - - - - - - - - - - - - - -		460,597.23 5,488.17 2,979.29 8,467.46 2,153.73 495.18 22.50 21,575.28 152.50
Project Mgt-1 Project Mgt-2 HS&E-1 HS&E-2 HS&E-3 HS&E-4 HS&E-5 HS&E-6 HS&E-6 HS&E-7 HS&E-7 HS&E-8	Gas Procurement Consulting         Gas Procurement Miscellaneous         Estimate         Project Management         Project Management Services         Cost Management Access         Estimate         Health, Safety & Environment (HS&E)         HS&E Regulatory Monitoring, Reporting, Compliance, and Training         Health and Safety Field Support         Technical Training         Environmental Compliance         Site Investigation and Remediation         Environmental Field Support         Spill Control/Response         Environmental Regulatory Support & Consultation	- 21,867.59	- - - - - - - - - - - - - - - - - - -	8,422.00 - - - 26,287.64 - - - - - - - - - - - - - - - - - - -		- - - - - - - - - - - - - - - - - - -	460,597.23 5,488.17 2,979.29 

		(T)	(U)	(V)	(W)	(X)	(AE)
				Cost			
	Transition Service	(actual)	(actual)	(actual)	(actual)	(estimated)	Total
		Aug-13	Sep-13	Oct-13	Nov-13	Dec-13	Actual & Est.
	Security						
Security-1	Site Security Services		-	-	-	-	30,120.42
Security-2	Security Consulting		-	-	-	-	353.84
	Estimate	-	-	-	-	-	-
		-	-	-	-	-	30,474.26
	Supply Chain and Inventory Management						
Supply-1	Supply Chain Management		-	-	-	-	76.43
Supply-2	Materials Management System Support		-	-	-	-	319.78
Supply-3	Supplier Contracts		-	-	-	-	-
Supply-4	Access to Seller Warehouses		-	-	-	-	173,298.11
Supply-5	Fleet Services		-	-	-	-	18,537.65
	Estimate	-	-	-	-	-	-
		-	-	-	-	-	192,231.97
	Customer Services Support						
Customer Svc-1	Call Center Operations	27,812.05	15,805.93	(5,826.12)	613.37	-	986,876.57
Customer Svc-2	Meter Reading, Billing and Payment Processing	22,877.96	35,686.23	28,152.68	2,558.97	-	845,211.11
Customer Svc-3	Collections Process Support	3.46	0.55	1.95	(36.28)	-	5,657.80
Customer Svc-4	New Business Administration	106.22	97.61	(451.54)	79.92	-	16,378.62
Customer Svc-5	Revenue Protection/Diversion & Investigation		-	-	-	-	-
Customer Svc-6	Customer Data Migration		-	-	-	-	-
	Estimate	-	-	-	-	-	-
		50,799.69	51,590.32	21,876.97	3,215.98	-	1,854,124.11
	Regulatory Support		,		0,000		_,
Reg-1	Regulatory Support - General	24.99	868.90	(6,546.17)	-	5,986.05	136,433.21
Reg-2	Regulatory Reporting	13,239.52	(13,053.37)	148.37	222.53	2,436.28	91,532.63
	Estimate	-	-	-	-	-	-
		13,264.51	(12,184.47)	(6,397.80)	222.53	8,422.33	227,965.85
	Records Management	13,20 1131	(12)10	(0)0071007	222.00	0,122.00	227,505.05
Records-1	Identification of Books and Records		-	-	-	-	-
Records-2	Separation and Transfer of Books and Records		-	-	-	-	-
	Estimate	-	-	-	-	-	-
	Estimate			-	-		-
	IT Transition Services						
IT-1	Business Application Services	178,892.39	107,431.88	238,480.82	(27,704.18)		961,354.42
IT-2	Collaboration Services (E-Mail)	110,052.55				-	0.08
IT-3	Data Centers		7,164.05	(62,768.45)	27,566.55	-	50,713.29
IT-4	Client Services		-	29,375.00	(29,375.00)		43,521.79
IT-5	Contracts and Licenses	23,586.12	22,717.71	33,340.41	293.58		353,436.92
IT-6	Infrastructure Services	(8,561.09)	(3,541.04)	54,345.74	(58,986.25)		260,456.70
IT-7	Networking Support	(0,001.09)	4,533.46	(10,160.42)	4,553.02	3,732.23	89,549.97
IT-8	IS Energy Management Systems (EMS)		4,555.46	2,169.97	4,555.02	-	47,841.95
IT-8 IT-9	Security Services		922.69	,	910.58	-	9,005.77
11-2	Estimate		-	-	113.82	-	9,005.77
	Estimate				-		-
		\$ 193,917.42	\$ 139,228.75	\$ 284,783.07	\$ (82,627.88)	\$ 5,732.23	\$ 1,815,880.88

	Capital Charges Included in above actual bills						
IT-1	Business Application Services	81,071.00		209,327.00			441,110.00
							-
		81,071.00	-	209,327.00	-	-	441,110.00

#### Attachment A.2 - Transition Services Cost Report Supporting Detail

Liberty Utilities 11 Northeastern Blvd Salem, NH

Salem, NH Initial Billing for Transition Services Activity:

Final Billing for Transition Services Activity:

November 2013 October 2013

		or Month Adjustr			Initial Billing		
TSA Name	Granite State	Energy North	Total	Granite State	Energy North	Total	Invoice To
Payroll	-	-	-	-	-	-	
Employee Benefits	-	-	-	-	-	-	
Pension Administration	-	-	-	-	-	-	
Labor Relations	-	-	-	-	-	-	
Staffing Support	-	-	-	-	-	-	
uman Resources	-		-	-	-	-	
Financial Reporting	-	-	-	-	-	-	
Accounting Consulting	-	-	-	827.71	827.71	1,655.42	1,6
Financial Training Service	-	-	-	-	-	-	
Accounts Payable Processing	-	-	-	-	-	-	
Accounts Payable Consulting	-	-	-	-	-	-	
Cash Management	-	-	-	-	-	-	
Tax Consulting	-	-	-	-	-	-	
Property Tax Services	-	-	-	-	-	-	
Claims Handling /Investigation	-	-	-	-	-	-	
inance	-	-	-	827.71	827.71	1,655.42	1,6
Planned Major Mtnc	-	-	-	-	-	-	
Emergency Mtnc & Tech Svcs	-	-	-	-	-	-	
Field Crew Dispatch & Scheduling	-	-	-	-	-	-	
Electric Eng & Design	-	-	-	(16,837.89)	-	(16,837.89)	(16,8
Resource & Workload Planning	-	-	-	744.30	-	744.30	7
Electric Fdr Sub T and Sub Asset Planning	-	-	-	(11 771.24)	-	(11 771.24)	(11 7
Sub Mtnc Programs /Engineering	-	-	-	122,197.48	-	122,197.48	122,1
Vegetation Management	-	-	-	-	-	-	122,1
Customer Meter Support		-	-	-	-	-	
			-	1,095.73	-	- 1,095.73	1,0
Electric Meter Shop		-	-	1,095.73		1,095.73	1,0
Electric Lab		-		-		-	
Infrared Testing	-	-	-	-	-	-	0.0
Mapping & Records	-	-	-	-	9,608.37	9,608.37	9,6
Relay & Protection	-	-	-	3,612.72	-	3,612.72	3,6
Codes & Standards	-	-	-	-	-	-	
Mutual Assistance	-	-	-	299.86	-	299.86	2
Business Continuity & Emergency Logistics	-	-	-	-	-	-	
Ops Miscellaneous	-	-	-	33,963.60	-	33,963.60	33,9
Network Strategy & Planned Major Mtnc	-	-	-	-	-	-	
Operations Regulatory Support	-	-	-	-	-	-	
Emergency Mntc Engineering & Technical Svcs	-	-	-	-	-	-	
Mandated Programs, inc Leak Surveys	-	-	-	-	-	-	
LNG Compliance & Training	-	-	-	-	-	-	
Gas Engineering & Design	-	-	-	-	-	-	
QA/Analysis & Process Improvement	-	-	-	-	-	-	
Gas Support/Workload Planning	-	-	-	-	55.46	55.46	
Meter Ops/Meter Shop		-	-	_	298.36	298.36	2
Reliability Planning	-	-	-	-	-	-	2
System Integrity, Asset Replacement, & Corrosion Control	-	-	_	-	695.68	695.68	6
Ops Misc		-	-		(1,996.39)	(1,996.39)	(1,9
operations		-	-	133,304.56	8,661.48	141,966.04	141,9
		-	-				
Energy Efficiency		-	-	691.64		691.64	6
C&I Sales/Support	-			-	-	-	-
nergy Solutions Delivery & Efficiency	-	-	-	691.64	-	691.64	6
Network Control	-	-	-	16,198.33	-	16,198.33	16,1
Load Forecasting	-	-	-	317.03	-	317.03	3
Energy Procurement	-	-	-	-	-	-	
Energy Procurement Consulting	-	-	-	-	-	-	
Distributed Generation Svcs	-	-	-	-	-	-	
Gas Control	-	-	-	-	17,227.98	17,227.98	17,2
Procurement Svcs General	-	-	-	-	-	-	
Energy Transactions	-	-	-	-	(7.68)	(7.68)	
Gas Load Foreecasting	-	-	-	-	2,456.41	2,456.41	2,4
Procurement Consulting	-	-	-	-	-	-	-,-
Procurement Svcs Misc	-	-	-	-	-	-	
nergy Control & Supply	-	-	-	16,515.36	19,676.71	36,192.07	36,1
Project Mgmt Svcs		-	-	10,313.30	15,0/0./1	- 36,192.07	30,1
Cost Mgmt		-	-	-	-	-	
roject Management	-	-	-	-	-	-	
HS&E Monitoring Reporting Compliance & Training	-	-	-	-	-	-	
Health & Safety Fld Support	-	-	-	-	-	-	
Technical Training	-	-	-	-	-	-	
Environmental Compliance	-	-	-	-	-	-	
Environmetal Field Support	-	-	-	-	-	-	
SIR	-	-	-	-	201.30	201.30	2
Spill Control Response	-	-	-	-	-	-	
Environmental Reg Support & Consultation	-	-	-	-	-	-	
		-	-	-	-	-	_
	-		-	-	201.30	201.30	2
Licenses, Permits & Orders		-			-	-	
Licenses, Permits & Orders ealth, Safety & Environment	-	-			-	-	
Licenses, Permits & Orders ealth, Safety & Environment Site Services	-	-	-	-			
Licenses, Permits & Orders ealth, Safety & Environment Site Services Security Consulting	-		-	-	-	-	
Licenses, Permits & Orders ealth, Safety & Environment Site Services Security Consulting NERC/NPCC Reg Compliance	-		-	-	-	-	
Licenses, Permits & Orders ealth, Safety & Environment Site Services Security Consulting NERC/NPCC Reg Compliance ecurity				-	-	-	
Licenses, Permits & Orders ealth, Safety & Environment Site Services Security Consulting NERC/NPCC Reg Compliance ecurity Supply Chain Mgmt	-		-	-	-	-	
Licenses, Permits & Orders ealth, Safety & Environment Site Services Security Consulting NERC/NPCC Reg Compliance ecurity				-	-	-	
Licenses, Permits & Orders ealth, Safety & Environment Site Services Security Consulting NERC/NPCC Reg Compliance ecurity Supply Chain Mgmt	- - - - - - - -	- - - -		- - -	-	- - -	
Licenses, Permits & Orders ealth, Safety & Environment Site Services Security Consulting NERC/NPCC Reg Compliance ecurity Supply Chain Mgmt Mat Mgmt System Support Supplier Contracts		- - - - -	- - - -	- - - -	-		
Licenses, Permits & Orders ealth, Safety & Environment Site Services Security Consulting NERC/NPCC Reg Compliance ecurity Supply Chain Mgmt Mat Mgmt System Support Supplier Contracts Warehouse Access		- - - - -	- - - - -	- - - - -		- - -	
Licenses, Permits & Orders ealth, Safety & Environment Site Services Security Consulting NERC/NPCC Reg Compliance ecurity Supply Chain Mgmt Mat Mgmt System Support Supplier Contracts		- - - - - - - - - - - -	- - - - - - -	- - - - - -	- - - - - -		

ıber 2013

#### Attachment A.2 - Transition Services Cost Report Supporting Detail

Liberty Utilities 11 Northeastern Blvd Salem, NH

Initial Billing for Transition Services Activity: Final Billing for Transition Services Activity:

November 2013
October 2013

Date:	12/23/
Invoice #:	80005
Terms:	N

national <b>grid</b>
10/00/0010

		Prior Month Adjustment			Initial Billing			
TSA Name	Granite State	Energy North	Total	Granite State	Energy North	Total	Invoice Total	
Meter Rdg, Billing & Payment Processing	-	-	-	109,052.89	2,558.97	111,611.86	111,611.86	
Collections Support	-	-	-	(34.63)	(36.28)	(70.91)	(70.91)	
New Business Admin	-	-	-	2,786.46	79.92	2,866.38	2,866.38	
Revenue Protection	-	-	-	-	-	-	-	
Customer Data Migration	-	-	-	-	-	-	-	
Meter Data Services - Support	-	-	-	6,626.82	-	6,626.82	6,626.82	
Customer Service	-	-	-	169,593.42	3,215.98	172,809.40	172,809.40	
General	-	-	-	233.73	-	233.73	233.73	
Regulatory Reporting	-	-	-	-	222.53	222.53	222.53	
Regulatory Support	-	-	-	233.73	222.53	456.26	456.26	
Identification of Books & Records	-	-	-	-	-	-	-	
Seperation & Transfer of Books & Records	-	-	-	-	-	-	-	
Records Management	-	-	-	-	-	-	-	
Business Applications	4,549.76	(32,284.75)	(27,734.99)	1,641.84	4,580.57	6,222.41	(21,512.58)	
Collaboration Services	-	-	-	-	-	-	-	
Data Centers	6,777.15	27,566.55	34,343.70	-	-	-	34,343.70	
Client services	33,151.65	(29,375.00)	3,776.65	-	-	-	3,776.65	
Contracts & Licenses	47,572.55	(30,044.66)	17,527.89	7,374.71	30,338.24	37,712.95	55,240.84	
Infrastructure Services	(41,004.33)	(64,099.89)	(105,104.22)	39,511.35	5,113.64	44,624.99	(60,479.23)	
Networking Support	1,605.00	4,553.02	6,158.02	-	-	-	6,158.02	
EMS/SCADA	2,244.39	910.58	3,154.97	3,696.96	-	3,696.96	6,851.93	
Security Services	-	-	-	-	113.82	113.82	113.82	
IT	54,896.17	(122,774.15)	(67,877.98)	52,224.86	40,146.27	92,371.13	24,493.15	
TOTAL	54,896.17	(122,774.15)	(67,877.98)	373,391.28	72,951.98	446,343.26	378,465.28	

CHECK

#### Please remit payments to the following:

U.S. Mail	
National Grid USA	
Misc Accounts Receivable	
300 Erie Boulevard West	
Syracuse, NY 13202	

Wire National Grid USA Bank: Bank of America ABA: 026009593 Acct# 000050020915

5003 / 5004 Monthly Report of Transition Progress Attachment A – Supporting Detail (per Settlement V.C.1.b. (i-iv)) For the Month of November 2013

#### Attachment A.3 – Monthly Transition Progress **Granite State Electric Company**

Granite State Electric Company					
	25%	50%	75%	100%	
Transition Service Group	MMYY	MMYY	MMYY	MMYY	
Human Resources			11/12	05/13	
Financial Services	02/13		11/13	07/14	
Operations	06/13	11/13	02/14	07/14	
Energy Solutions Delivery and Efficiency				06/14	
Energy Control and Supply	03/13 <sup>1</sup>	11/13 <sup>2</sup>	01/14 <sup>2</sup>	07/14 <sup>1</sup>	
Energy Control and Supply	06/13 <sup>2</sup>	11/15	01/14	07/14 <sup>2</sup>	
Project Management		4/13		11/13	
Health Safety and Environment				11/12	
Security		05/13		01/14	
Supply Chain and Inventory Management		12/12	8/13	11/13	
Customer Services Support				06/14	
Regulatory Support				01/14	
Records Management				07/13	
IT Transition Services				01/14	

<sup>1</sup>Energy Procurement <sup>2</sup>Operations

#### Attachment A.3 – Monthly Transition Progress EnergyNorth Natural Gas, Inc.

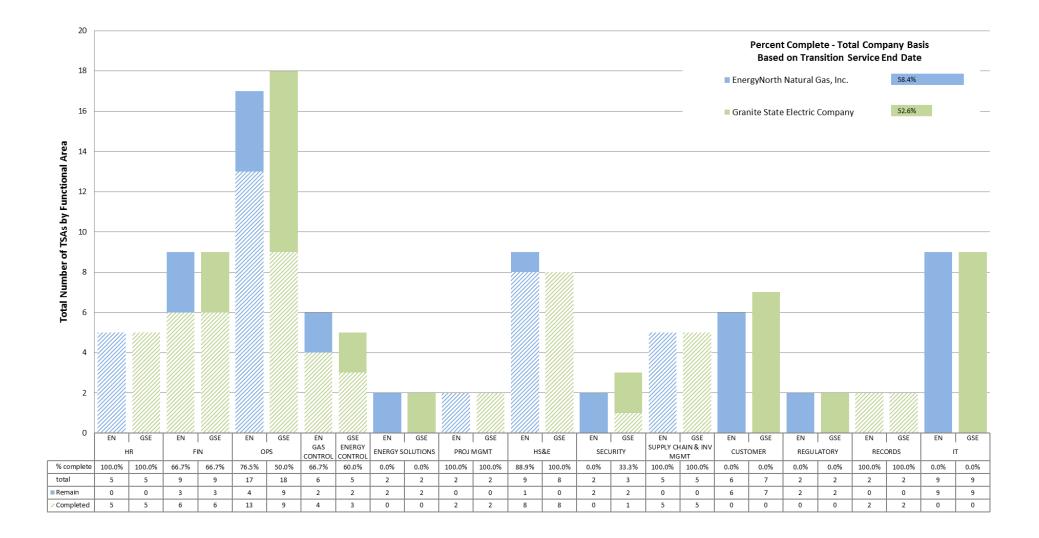
EnergyNorth Natural Gas					
	25%	50%	75%	100%	
Transition Service Group	MMYY	MMYY	MMYY	MMYY	
Human Resources			11/12	05/13	
Financial Services	02/13		11/13	07/14	
Operations	03/13	07/13	01/14	07/14	
Energy Solutions Delivery and Efficiency		12/13		06/14	
Energy Control and Supply	03/13 <sup>2</sup>	07/13 <sup>1</sup>	09/13 <sup>1</sup>	07/14 <sup>1</sup>	
Energy control and Supply	03/13	07/13 <sup>2</sup>	01/14 <sup>2</sup>	07/14 <sup>2</sup>	
Project Management		12/12		11/13	
Health Safety and Environment			11/12	12/13	
Security				01/14	
Supply Chain and Inventory Management		12/12	8/13	11/13	
Customer Services Support			12/13	01/14	
Regulatory Support				12/13	
Records Management				07/13	
IT Transition Services				01/14	

<sup>1</sup>Energy Procurement

<sup>2</sup>Operations

5003 / 5004 Monthly Report of Transition Progress Attachment A – Supporting Detail (per Settlement V.C.1.b. (i-iv)) For the Month of November 2013

#### Attachment A.3 – Monthly Transition Progress Percent TSAs Completed by Function



5003 / 5004 Monthly Report of Transition Progress Attachment B – IT Status Reports (per Settlement V.C.1.b. (v)) For the Month of November 2013

#### ATTACHMENT B

#### **IT STATUS REPORTS**

Please see the following attachments:

Attachment B.1 – IT Monthly Overall Status Information

Attachment B.2 – IT Monthly Reporting of Project and Application Status

Attachment B.3 – IT Change Request (as needed)





## Granite State and Energy North Transition Governance Update

November 21, 2013



## Highlights



- Overall the program status is green with the following exceptions:
  - Operations and Engineering is yellow trending green now that all resources have been procured and are engaged
  - Meter to Cash are very close to having contracts in place with the Settlement and EDI vendors but have slipped from planned dates
- All teams have been extremely focused on requirements definition, including interface requirements.
  - The requirements will be used to develop detailed technical specifications the vendors will use to modify \ develop the functionality we need to support business processing.
- Recent key accomplishment include:
  - All key external vendors have been selected, and contract negotiation well underway for last two.
  - The Schneider \Telvent team is full staffed and has made good progress advancing the GIS,SCADA,OMS and Designer initiatives forward.
  - Factory acceptance testing of Electrical SCADA taking place this week.
  - Cycle one of CIS data conversion completed,3 more cycles planned.





## Highlights continued:

- Validation of Electrical WM requirements well underway.
- NGrid and Liberty have agreed on telecommunication approach {re- use existing with limited new circuits} for SCADA that reduces project complexity and risk.
- With all teams having completed or are nearing completion of establishing the business requirements the program focus will be transitioning to the design \ build stage over the coming weeks.
- In addition Business readiness assurance will become a key element for the program over the coming months.
- G3 and PUC Update: Bob:
- National Grid update: Madalyn
- Round table Q&A- All

Attachment B.1 - IT Monthly Overall Status Information
Nationalgrid
THE POWER OF ACTION



# Appendix

## PROJECT MILESTONES AND DETAILED TEAM STATUS REPORTS

\* NOTE: SETTLEMENT AND EDI TIMELINE WILL BE PROVIDED ONCE THE CONTRACTS ARE SIGNED.



### Meter-to-Cash Project Electric



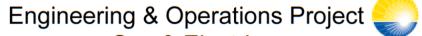
Overall Project Health	$\bigcirc$	Green Closely watching contract negotiations for potential schedule impact.
Category Health		Timelines- no issuesResources- no issuesScope- Yellow till scope is nailed down.
Transition Update	1. 2. 3. 4. 5. 6. 7. 8. 9. 10. 11. 12. 13. 14. 15. 16.	Cycle 1 started Nov 4th with Data conversion walkthrough the first week – 29 low level defects identified relating to data mapping that will be addressed prior to cycle 2 conversion. OMS/CIS interface requirements received and provided to Cogsdale. IVR requirements finalized – Nov 15 <sup>th</sup> . Cycle 2 data extracts delivered by Ngrid. TOU and Net Metering Requirements gathering completed with Liberty and Cogsdale. Completed MV90 system and data requirements. <b>Key Planned Accomplishments (Milestones):</b> Finalize control totals definition by Nov 25 <sup>th</sup> . Customer Choice detail requirements pecification sessions. Determine/finalize requirements for CIS-GIS integration and provide to vendors. Finalize EDI file format requirements – Meeting scheduled for Nov 19 <sup>th</sup> . Finalize Electric Settlement file format requirements – Kick off meeting Dec 2 <sup>nd</sup> . Finalize requirements for two separate bank accounts with payment vendor – Meeting scheduled for Nov 18 <sup>th</sup> . IVR - Requirements to be submitted to vendor for quote – Nov 22 <sup>nd</sup> . IVR - Requirements to be submitted to vendor for quote – Nov 22 <sup>nd</sup> . IVR - Requirements to be submitted to vendor for quote – Nov 22 <sup>nd</sup> . IVR - Requirements to be submitted to vendor for quote – Nov 22 <sup>nd</sup> . IVR - Requirements to be submitted to vendor for quote – Nov 22 <sup>nd</sup> .
12/30/2013	16. 17. 18.	IVR - LU sign off of vendor quote –Dec 15th.MV90 - Process review sessions/ workshop with NG – Nov 21st.5MV90 - Purchase hardware modems and port server – Dec 15th.



## Work Management Project Electric



Overall Project Health	$\bigcirc$	Overall Health changed to Green.
Category Health		Timelines- Completed September 2013 gas deployment (with some minor deferred scope) -On target for May 2014 electric deployment.Resources- Resources working on completing deferred scope, and on planning for Electric activities.Scope- No change, but DigSafe and PCS conversion deferred to address conversion issues found in August.
Transition Update	1. 2. 3. 4. 5. 6. 7. 8.	Data loaded to Production for PCS on weekend of November 9 <sup>th</sup> . QA team testing DigSafe integration code, no defects reported to date. 4 day workshop conducted with WM representatives from NH and CA, to review requirements and align on design for Electric. Grid STORMS extract changes for Quadra identified and communicated to Grid IT team for review and quotation. <b>Key Planned Accomplishments:</b> Initiate DigSafe UAT testing. Determine and schedule DigSafe code deployment date. Test planning and Training planning meetings with Quadra team, in preparation for UAT first week of December. Follow up meetings on Grid applications with Grid SME resources, as required.



Gas & Electric



THE POWER OF ACTION

nationalgrid

Overall Project Health		The projects need corrective actions. Yellow trending to green.
Category Health		Timelines       - No issues         Resources       - Liberty: The project is fully staffed with technical resources. Additional Project Management support has been added.         Scope       - No issues
Transition Update	1. 2. 3.	OASyS (SCADA): Electric System Configuration Plan is 99% complete. Reviewed Schneider's Factory Acceptance Testing Plan. Schneider is installing electric and Gas software in the NJ data center. ArcFM (GIS):
	4. 5.	Reviewed the Electric Data Migration Plan and Specification provided by Schneider . SBS provided two deliveries of Smallworld data converted to an ESRI format, one more planning for Nov. <b>Designer (GIS):</b>
	6.	Held the Compatible Unit and Designer Configuration Workshops with good results. <b>Responder (OMS)</b>
	7.	Received Schneider's interface specifications for responder to IVR and GIS.
	8.	Working on development of a storage and retrieval solution for historic data. Key Planned Accomplishments: OASyS (SCADA):
	9.	Further development of SCADA Testing and Cutover plans.
	10.	Get an extract of historic data from National Grid's EMS (SCADA) system.
	11.	Electric FAT the week of Nov 18th. ArcFM (GIS):
	12.	Develop Cogsdale Integration component specification. Designer (GIS):
	13.	Schneider is compiling documents based on information gathered from Workshops.
12/30/2013	14.	<b>Responder (OMS):</b> 7 Schneider is compiling documents based on information gathered from workshops.



## **Gastar Project**



Overall Project Health		Gastar project remains behind schedule. Liberty Utilities' Energy Procurement team has been using their contingency plan successfully.
Category Health		Timelines - project is still behind schedule Resources - conflicts between running the business and testing Scope - minor issues
Transition Update	1.	It was agreed at our IT Transition Meeting that GASTAR would not have to be reported on going forward. The reason for this decision is that Liberty has been successful with the contingency plan and will have or be exiting from the TSAs related to GASTAR. Therefore we would like to stop reporting at the Governance Meeting if everyone is in agreement.
12/30/2013		8



EDI



Overall Project Health		Project progressing well.
Category Health		Timelines- no issuesResources- no issuesScope- no issues
Transition Update	1. 2. 3. 4. 5.	Vendor contract has been reviewed by Liberty Legal and reviewed with David Carleton, John Warshaw, Allan Boucher and Scott Campbell. <b>Key Planned Accomplishments (Milestones):</b> Week of October 14 <sup>th</sup> - pricing and services from 3 <sup>rd</sup> vendors – completed. Week of October 28 <sup>th</sup> - recommendation to Senior Management – completed. Week of November 11 <sup>th</sup> - review of contract completed by Liberty Legal – completed. Week of November 25 <sup>th</sup> - signed contract.



THE POWER OF ACTION

Overall Project Health	$\bigcirc$	Yellow till the contract is singed.					
Category Health		Timelines       - Yellow till contract is singed.         Resources       - no issues					
		Scope - no issues					
Transition	1.	Liberty received the Master Service Agreement (MSA) with CGI's comments on Friday, November 15 <sup>th</sup> . Jessie Wooster and Allan Boucher will be in Syracuse on November 20 <sup>th</sup> and 21 <sup>st</sup> to discuss the following agenda items with National Grid. <b>Key Planned Accomplishments (Milestones):</b>					
Update	2.						
	3.	Vendor to prepare Statement of Work for Services and Implementation and submit them to Liberty along with the Master Services Agreement and costs Complete					
	4.	Liberty Legal will review contract the week of October 21 <sup>st</sup> - Complete					
	5.	Project plan to be developed week of October 28 <sup>th</sup> - changed to the week of December 2 <sup>nd</sup> .					
	6.	Contract signed by October 31 <sup>st</sup> - changed to November 30 <sup>th</sup> .					
	7.	Kick off and Requirements meeting would be planned for the week of November 4 <sup>th</sup> - changed to December 2 <sup>nd</sup> .					

**Electric Load Settlement** 

(NH) Project



## Liberty IT Infrastructure



Overall Project Health		All activities progressing as planned.						
Category		Timelines - no issues						
Health		Resources - no issues						
	$\bigcirc$	Scope - no issues						
Transition	1.	Project Plan updated with Electric cutover dates, to align dates with applications service and operations centers, storm management locations. A meeting with						
Transition Update		operations on Nov.15 to review plans.						
Opulie	2.	Completed turn ups of Gas RTU circuits in NH, 1 final connections for Verizon backhaul to connect mpls to wireless network due end of November. Completed Toronto and Londonderry this week. Servers and Systems prepared and ready						
		for Telvent to configure, started on base windows system config installs.						
	3.	Electric substation communication design is to reuse the existing circuits and the 9						
		Lowel Rd. Hub setup. A site survey at 9 Lowel and other substations occurred this week. Further to reuse of existing circuits, Liberty continues to evaluate bringing						
		in new modern circuits. Century Link and Fairpoint working on cost and install						
	4.	dates for sites that can bring in MPLS.						
	4.	AMAG project plan created by Security Project Team in NH. Infrastructure requirements defined and orders placed. Londonderry underway to Liberty						
		Secure 9000 system , security team working on Manchester cutover.						
	Key Planned Accomplishments :							
	5.	Toronto Data Center – continue build of servers for scada and other apps						
	6.	New Jersey data center - continue build of servers						
	7.	Electric SCADA meetings review 9 Lowel Rd. Hub conversion , follow up on mpls						
12/30/2013	8.	drops at substations.						
	0.	Continue to work with Project managers on QA and testing for Electric . $^{\perp \perp}$						



## NG Team Status



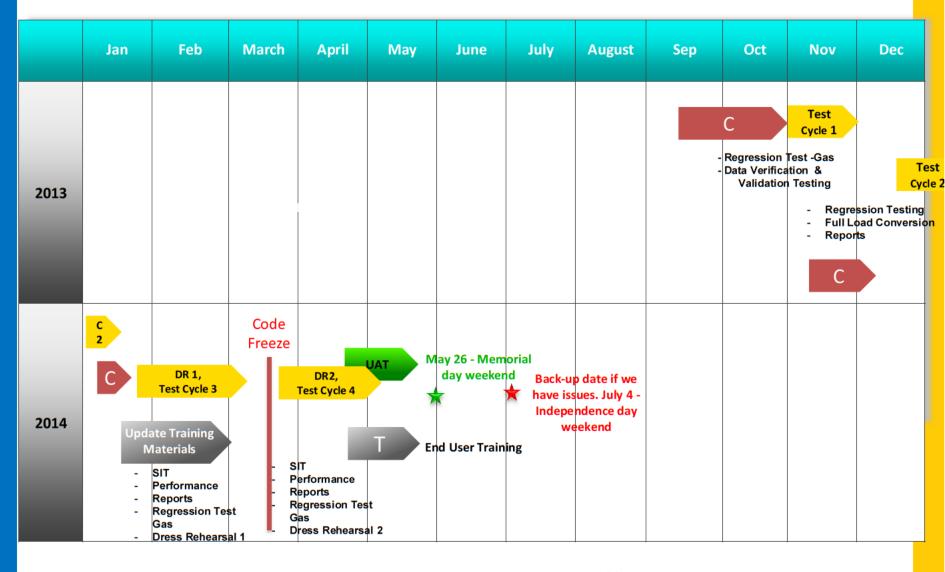
Overall Project Health	$\bigcirc$	Items held out of Day 2 transition scheduled for October. Looking forward, project schedules are compressed and will need to be tightly managed.				
Category Health		Timelines- IT timelines are being revisited for future releases to ensure alignment with Liberty.Resources- no issuesCost- NG IT costs have exceeded risk allotment for Day 1. Day 2 NG IT costs are on track.Scope- Minor work to implement some items held out of Day 2 are being managed.				
Transition	1.	Delivered CSS full volume data (277/365 tables) associated with Liberty test cycle 2 conversion and working on delivering remaining tables by 11/22.				
Update	2.	Provided business/IS SME support for NH Electric data mapping sessions associated with customer billing/financials.				
	3.	Reviewed CSS reports to be used for AR control totals and participated in finalizing pending non financial control totals for conversion.				
	4.	Presented NG recommended approach for decommission of Energy North customer data to Liberty IS. Liberty IS had no objections to approach and would socialize approach to Liberty Legal and Business for their feedback.				
	5. 6.	Meetings between NGRID and Liberty engineering continue regarding the EMS SCADA RTU strategy. A joint infrastructure project plan is being developed and members from the EMS, Telecomm, and PTO team are contributing key milestones and deliverables. Following meetings with National Grid's PTO team, Liberty has finalized it's field circuit strategy for the RTU's. NGRID engineering is working with Liberty to provide a spare RTU to conduct testing in some of the field sites. Continue participation in weekly AMAG transition meetings with LU Business and Infrastructure teams.				
12/30/2013		12				

THE POWER OF ACTION





#### NH - ELECTRIC - Meter to Cash – PROJECT TIMELINES







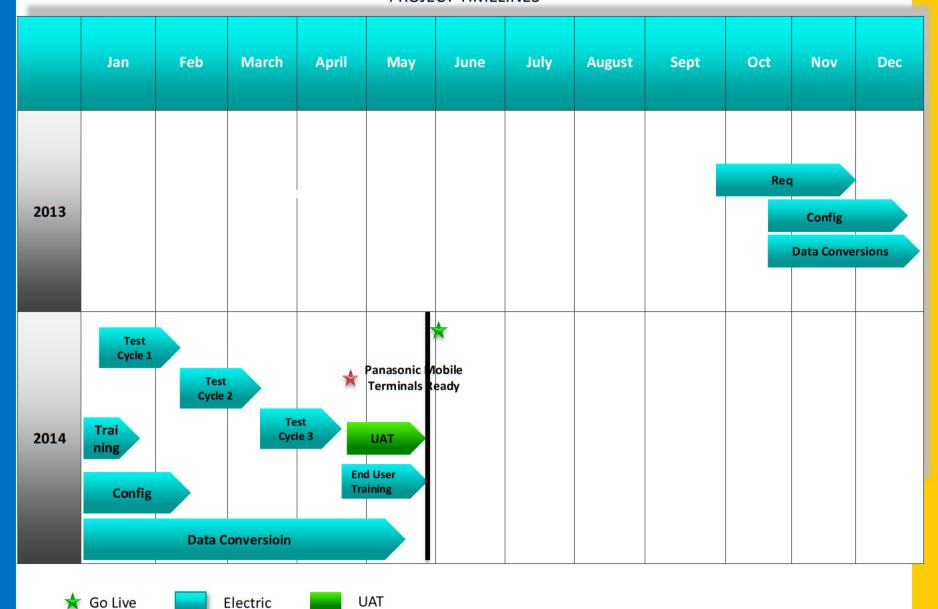


Build Data conversion



#### NH – GAS & ELECTRIC ERP -PROJECT TIMELINES

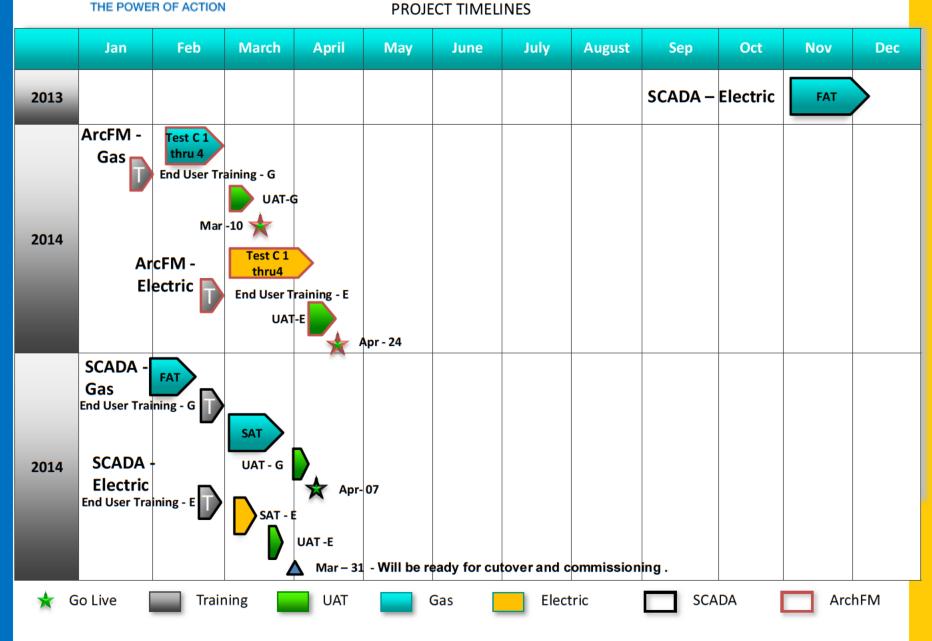






### NH - GAS & ELECTRIC (ArcFM & SCADA) -

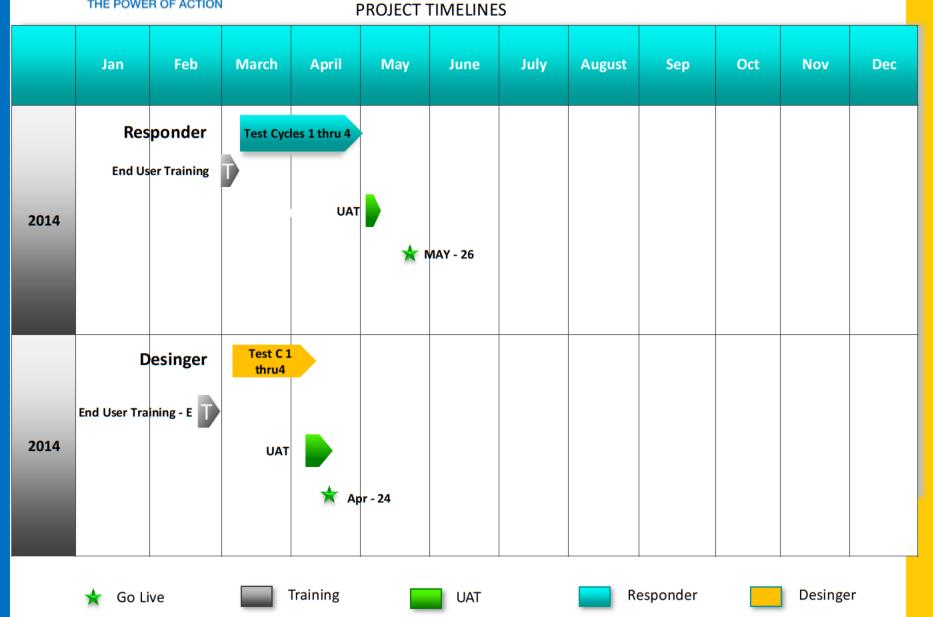




nationalgrid

NH – ELECTRIC Outage Management (Responder) & Gas and Electric Desinger-





5003 / 5004 Monthly Report of Transition Progress Attachment B – IT Status Reports (per Settlement V.C.1.b. (v)) For the Month V ber 2013

#### Attachment B.2 – IT Monthly Reporting of Project and Application Status

		Functionality Design	Data Conversion Plan	Testing Design	Testing Begins	Cutover Planning	Implementation Target
		MMYY	MMYY	MMYY	MMYY	MMYY	MMYY
Meter to Cash	Cogsdale	06/12	09/12	06/13	09/13	12/13	05/14
	Itron	Currently in place	N/A	12/13	01/14	12/13	05/14
	IVR	Currently in place	N/A	12/13	01/14	12/13	05/14
	FiServ (Bill Print & Cash Processing)	Currently in place	N/A	12/13	01/14	12/13	05/14
Gastar	Gastar	NA	NA	NA	NA	NA	NA
Engineering and Operations	GIS – ArcFM	10/13	10/13	11/13	02/14	12/13	04/14
	Designer	12/13	NA	01/14	02/14	02/14	04/14
	Responder (Outage Mgmt. System)	12/13	Pending	12/13	03/14	01/14	05/14
	Fortis (Document Mgmt. System)	NA	NA	NA	NA	NA	NA
	SCADA	10/13	10/13	11/13	12/13	12/13	05/14
Work Management	Equipment Management	02/14	02/14	02/14	02/14	04/14	05/14
	Service Management	02/14	02/14	02/14	02/14	02/14	05/14
	Mobile Tech	02/14	02/14	02/14	02/14	02/14	05/14
	Job Cost	02/14	02/14	02/14	02/14	02/14	05/14
	Work Estimating (Quadra)	06/13	10/13	9/13	10/13	11/13	11/13

5003 / 5004 Monthly Report of Transition Progress Attachment B – IT Status Reports (per Settlement V.C.1.b. (v)) For the Month V ber 2013

#### Attachment B.2 – IT Monthly Reporting of Project and Application Status

		Functionality Design	Data Conversion Plan	Testing Design	Testing Begins	Cutover Planning	Implementation Target
		MMYY	MMYY	MMYY	MMYY	MMYY	MMYY
Meter to Cash	Cogsdale	06/12	09/12	09/12	10/12	05/13	09/13
	Itron	Currently in place	N/A	04/13	04/13	05/13	09/13
	IVR	Currently in place	N/A	06/13	06/13	05/13	09/13
	FiServ (Bill Print & Cash Processing)	Currently in place	N/A	04/13	04/13	05/13	09/13
Gastar	Gastar	04/12	09/12	04/13	05/13	05/13	TBD - working with vendor
Engineering and Operations	GIS – ArcFM	10/13	10/13	11/13	01/14	12/13	03/14
	Designer	NA	NA	NA	NA	NA	NA
	Responder (Outage Mgmt. System)	NA	NA	NA	NA	NA	NA
	Fortis (Document Mgmt. System)	Pending	Pending	Pending	Pending	Pending	Pending
	SCADA	06/13	06/13	11/13	01/14	12/13	06/14
Work Management	Equipment Management	05/13 Completed	06/13 Completed	05/13 Completed	05/13 Completed	08/13 Completed	09/13
	Service Management	05/13 Completed	06/13 Completed	05/13 Completed	05/13 Completed	08/13 Completed	09/13
	Job Cost	05/13 Completed	06/13 Completed	05/13 Completed	05/13 Completed	08/13 Completed	09/13
	Mobile Tech	05/13 Completed	06/13 Completed	05/13 Completed	05/13 Completed	08/13 Completed	09/13
	Work Estimating (Quadra)	N/A	N/A	N/A	N/A	N/A	N/A

5003 / 5004 Monthly Report of Transition Progress Attachment B – IT Status Reports (per Settlement V.C.1.b. (v)) For the Month of November 2013

#### Attachment B.3 – IT Change Requests

There are no changes to report this month.

5003 / 5004 Monthly Report of Transition Progress Attachment C – Updated Structural Organizational Charts (per Settlement V.C.1.b. (vi)) For the Month of November 2013

#### Attachment C – Updated Structural Organizational Charts

There are no changes to report this month.